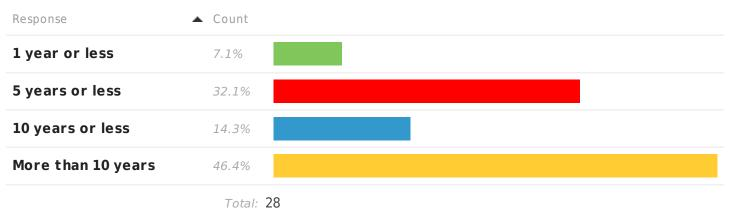
MUUG Membership Survey 2016

How long have you been a member?

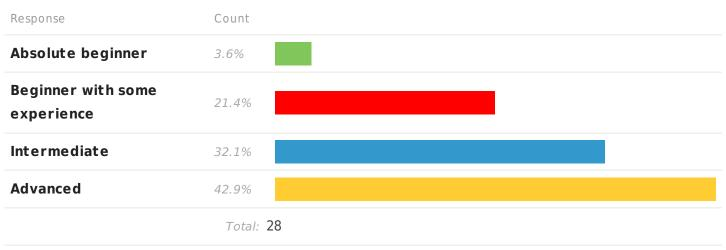


How did you hear about Muug?

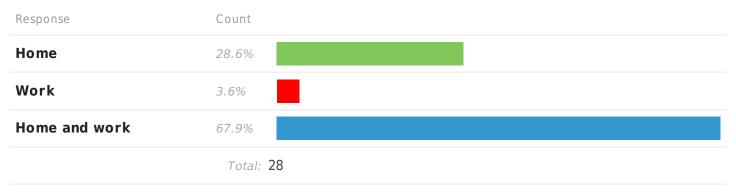
Response	Count
Word of mouth	64.3%
Search engine	3.6%
Mirror lists or package managers (downloading ISOs, apt-get, yum, etc)	10.7%
Other, please specify	21.4%
	Total: 28

Poster at university
personal contact
poster
Posters at U of M
Poster at the University of Manitoba
founding member

How would you rate your skill level with UNIX/Linux?



Where do you use UNIX/Linux?



Which operating systems do you use at home?

Response	Count
Linux Desktop	75.0%
Linux Server	35.7%
BSD	14.3%
Windows	60.7%
Mac OS X	46.4%
Other	17.9%
	Total: 28

Which operating systems do you use at work?

Response	Count
Linux Desktop	57.1%
Linux Server	57.1%
BSD	7.1%
Windows	57.1%
Mac OS X	32.1%
Other	28.6%
None	10.7%
	Total: 28

Who is your ISP?

Response	Count
Shaw	46.4%
MTS	17.9%
LES.net	3.6%
Prefer not to say	3.6%
Other, please specify	28.6%
	Total: 28

1) Voyageur; 2) Bell

netset both les.net and mts (yes, it's true!) ;-) Highspeed Crow Xplornetugh HBNI High Speed Crow	1) Voyageur; 2) Bell
Highspeed Crow Xplornetugh HBNI High Speed Crow	netset
Xplornetugh HBNI High Speed Crow	both les.net and mts (yes, it's true!) ;-)
HBNI High Speed Crow	Highspeed Crow
High Speed Crow	Xplornetugh
	HBNI
Fido	High Speed Crow
	Fido

How often do you attend the monthly meeting?

Response	Count
Every month	28.6%
More than five times a year	25.0%
One to five times a year	35.7%
I do not normally attend	10.7%
	Total: 28

How would you rate the time and location of the monthly meeting?

Variable	Very inconvenient	Not convenient	Neither good nor bad	Convenient	Very Convenient	
Time (7:30PM)	3.6%	3.6%	17.9%	60.7%	14.3%	Total: 28
Day of week (Tuesday)	0.0%	14.3%	14.3%	57.1%	14.3%	Total: 28
Location (UofW)	3.6%	25.0%	21.4%	32.1%	17.9%	Total: 28

Does the meeting time or location affect your attendance?

Response	Count
Yes	42.9%
Νο	57.1%
	Total: 28

What method of transportation to you use to attend the meeting?

Response	Count
Car	92.9%
Public Transit	10.7%
Bicycle	10.7%
Walking	7.1%
	Total: 28

Does the topic of the monthly meeting affect your attendance?

Response	Count
Yes	51.9%
Νο	48.1%
	Total: 27

The length of the monthly meeting is:

Response	Count
The right length	85.7%
Too long	14.3%
	Total: 28

Based on your above answer, which part should be shortened/lengthened?

Response	Count
Roundtable	7.7%
Presentation	11.5%
N/A	80.8%
	Total: 26

You primarily attend Muug for the:

Response	Count
Technical content (presentations, RTFM, technical questions at the roundtable)	39.3%
Social content (interacting with members, discussing off topic subjects, making friends)	3.6%
Technical and Social content equally	57.1%
	Total: 28

Over the past three years, how would you rate the content of the monthly meetings?

Variable	Very bad	Notgood	Neither good nor bad	Good	Excellent	
Roundtable	0.0%	3.6%	32.1%	57.1%	7.1%	Total: 28
RTFM	0.0%	0.0%	10.7%	71.4%	17.9%	Total: 28
Presentation	0.0%	0.0%	10.7%	71.4%	17.9%	Total: 28

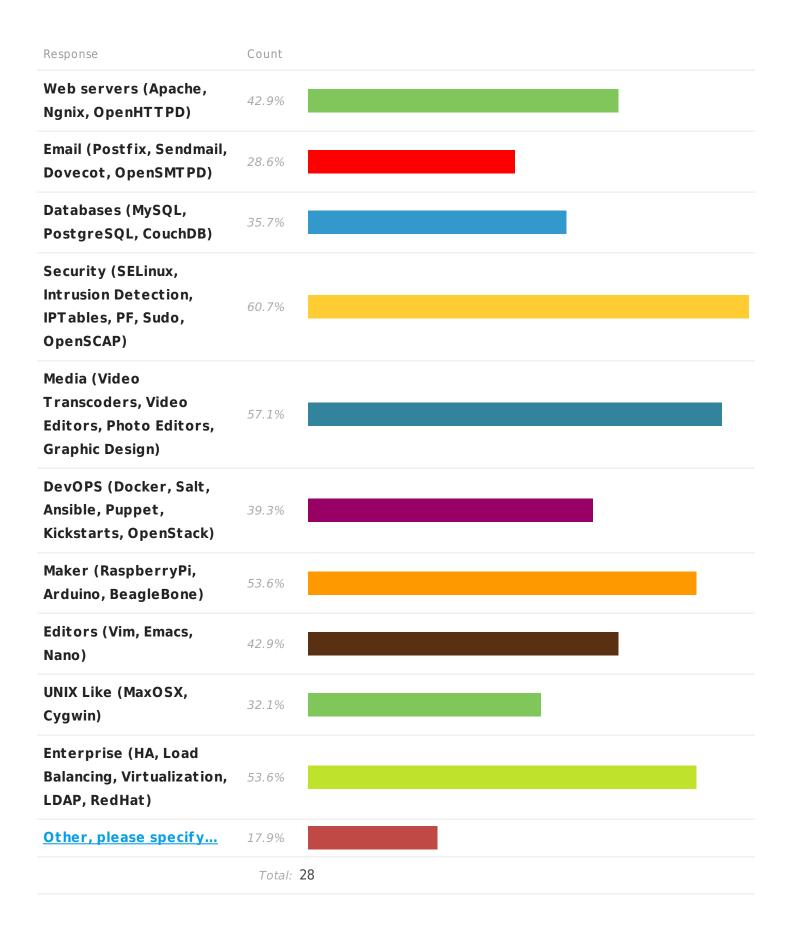
The presentations at the monthly meeting are:

Response	Count
Too novice	7.7%
Too advanced	3.8%
Too irrelevant	3.8%
Not broad enough	3.8%
Right where they should be	80.8%
	Total: 26

Presentations should be aimed towards:

Response	Count
Enterprise topics	48.0%
Small business topics	64.0%
Home server topics	72.0%
Home desktop topics	72.0%
	Total: 25

What type of presentation would you like to see more of?



programming

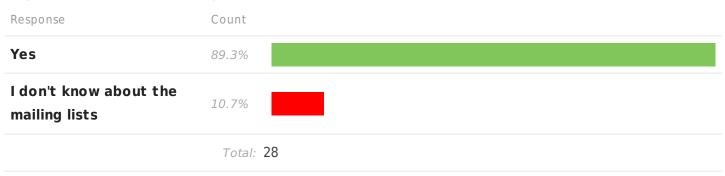
computer programming

the presentations need to cover a wide range, and they do

Samba, DNS, FTP, SSH

networking and net security

Do you subscribe to the mailing lists?



What is your opinion on the volume of email you receive from Muug, excluding the mailing lists?

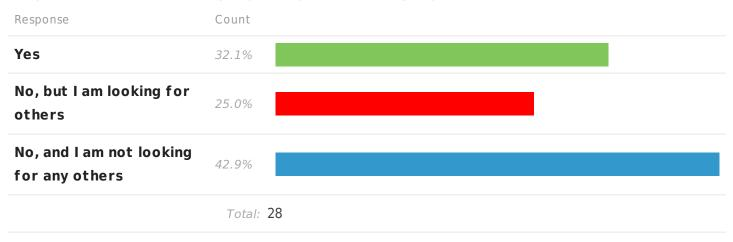
Response	Count
Not enough emails are sent	11.5%
The right volume of emails is sent	88.5%
	Total: 26

How would you rate Muug's communication to members?

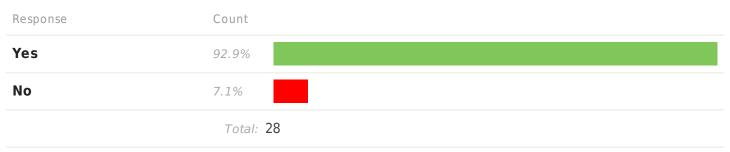
Variable	Very bad	Notgood	Neutral	Good	Very good	
Meetings	0.0%	0.0%	7.4%	51.9%	40.7%	Total: 27
Renewals	0.0%	0.0%	18.5%	40.7%	40.7%	Total: 27
Special events	0.0%	3.7%	29.6%	37.0%	29.6%	Total: 27

Response	Count
Yes, always	60.7%
Yes, most of the time	35.7%
Rarely	3.6%
	Total: 28

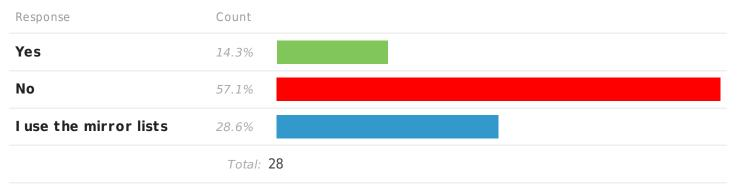
Are you member of other user groups, or special interest groups?



If temporary name tags were available at the monthly meeting, would you wear one?



Do you explicitly set your repositories to the Muug server?



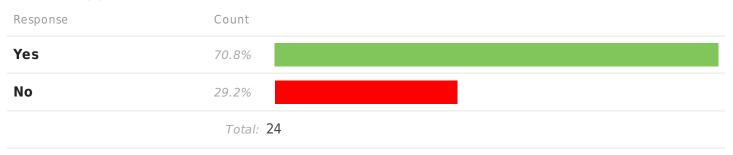
Do you have any food allergies?

Response	Count
Nuts	7.7%
Shellfish	11.5%
None	80.8%
Prefer not to say	3.8%
Other, please specify	7.7%
	Total: 26

Fish (all types),	Mushrooms
-------------------	-----------

Possibly sulpha

Should Muug provide snacks at the break?



What type of pop do you prefer?

Response	Count
Regular	50.0%
Diet	10.7%
No preference	39.3%
	Total: 28

Coke or Pepsi

Response	Count
Coke	72.2%
Pepsi	27.8%
	Total: 18

Which drinks would you most prefer are available at the break?

Variable	Strongly against	Against	Neutral	Prefer	Strongly prefer	
Coke/Pepsi	13.6%	4.5%	22.7%	40.9%	18.2%	Total: 22
Sprite/7up	5.3%	5.3%	52.6%	31.6%	5.3%	Total: 19
Orange pop	5.6%	16.7%	55.6%	16.7%	5.6%	Total: 18
Grape pop	11.1%	16.7%	50.0%	22.2%	0.0%	Total: 18
Root beer	9.5%	9.5%	38.1%	23.8%	19.0%	Total: 21
Dr Pepper	10.5%	10.5%	52.6%	21.1%	5.3%	Total: 19
Теа	4.5%	4.5%	50.0%	18.2%	22.7%	Total: 22
Coffee	15.0%	15.0%	30.0%	30.0%	10.0%	Total: 20
Water	0.0%	0.0%	25.0%	50.0%	25.0%	Total: 24

Which snacks would you most prefer are available at the break?

Variable	Strongly against	Against	Neutral	Prefer	Strongly prefer	
Oreo Cookies	4.5%	0.0%	63.6%	13.6%	18.2%	Total: 22
Fudge Cookies	4.3%	0.0%	73.9%	21.7%	0.0%	Total: 23
Assorted Christmas style cookies	4.5%	0.0%	59.1%	27.3%	9.1%	Total: 22
Crackers	4.5%	4.5%	63.6%	27.3%	0.0%	Total: 22